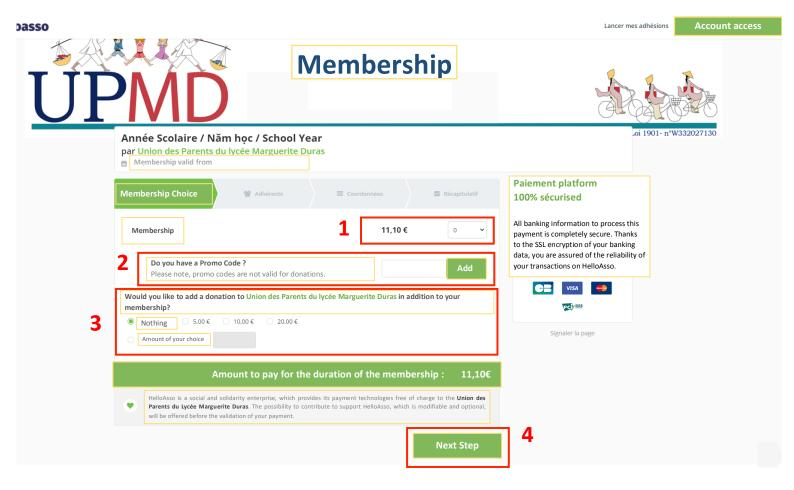
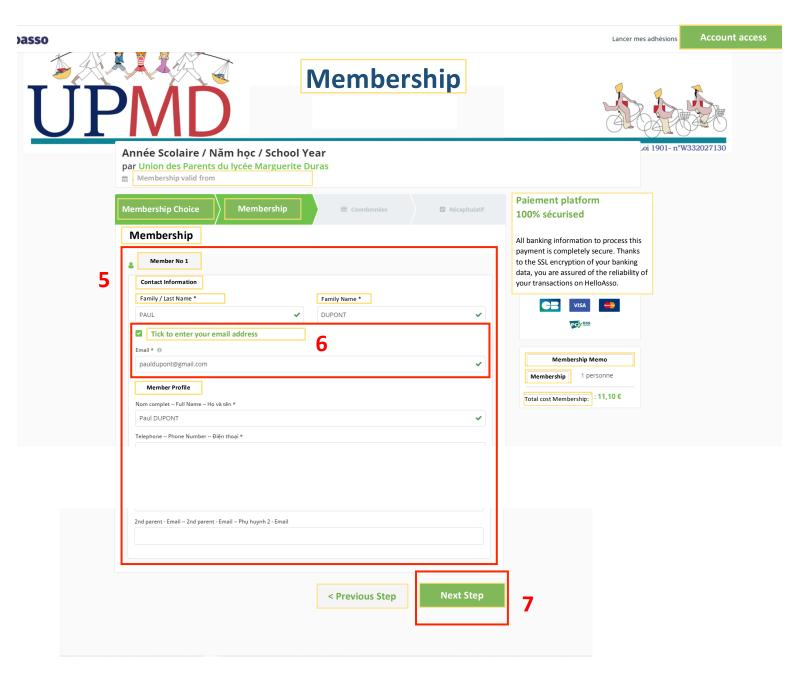
English Tutorial for UPMD membership registration on HelloAsso platform

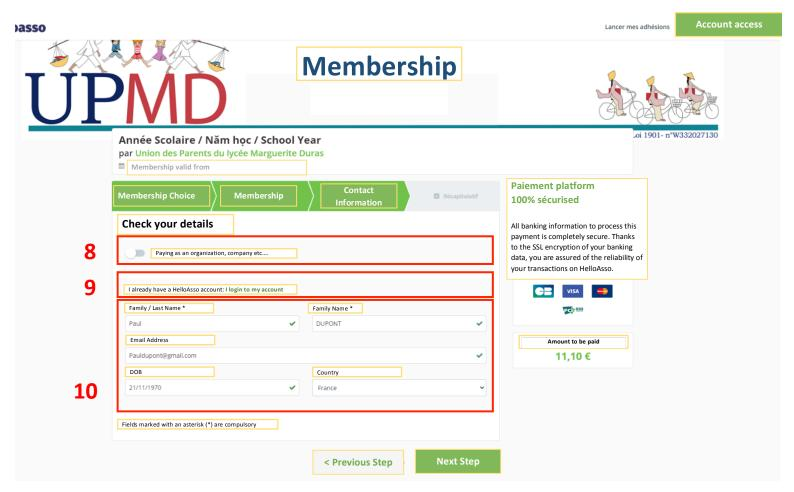
- In the yellow boxes are the texts translated into your language.
- Additional explanations at the bottom of the page correspond to the numbers shown in red on the document.
- Fields marked with an asterisk (*) are compulsory




- 1 This sum corresponds to the annual contribution to the UPMD (300K VND) per family. You must select "1" for one Family.
- 2 If UPMD sent you a registration code ("Code Promo"), you must add it here.
- 3 This section allows you to make a donation to UPMD. If so, select the desired amount or enter your amount in the "Amount of your choice" field
- 4 Once all fields are completed, click on "Next Step"



- 5 Please fill in requested information
- 6 Ticking the box is mandatory to enter your e-mail address
- 7 Once all the fields are completed, click on "Next Step"



- 8 This function does not apply to you. Please don't click on it
- 9 Use this function only if you already have a HelloAsso account.
- 10 Please fill-in requested information.



- 11 Insert A is the translation of the text that appears when you click on "Why?
- 12 To modify the amount of your possible donation (**optional**) to HelloAsso click on "EDIT" Then, if you don't want to donate to HelloAsso, please tick the box "I do not wish to support HelloAsso" And click on "REGISTER".
 - -> ATTENTION: Any donation made by mistake will not be refunded
- 13 Please check all the information, and click on "Validate & pay".

 You will be redirected to the security credit card payment page to proceed to payment.